

## **Painful Infusions of Potassium**

#### **A Potassium Protocol**

Eve Holderman, BSN, RN, CPAN October 21, 2017 NYSPANA State Conference

**¬ NewYork-Presbyterian**Hudson Valley Hospital





# **Objective**

To identify strategies for intervention when the patient experiences pain during infusion of potassium.

Demonstrate the impact of relatively simple solutions on patient's pain.











# **Case Study**

78 year old female c/o abdominal pain and nausea and vomiting x 1 week, presents in the operating room for a small bowel resection. She has a history of CHF, HTN, †cholesterol, CAD, A fib, diabetes on multiple medications including diuretics.

Postop she is slow to recover. Lab calls to report a critical value, K is 2.7. Nurse notifies the surgeon and an order is generated for potassium replacement.



# **Anticipated outcome**

| Normal   | Potential Problems   |
|--|--|
| <ul> <li>□ Recovery benchmarks</li> <li>□ Fluid &amp; electrolyte balance</li> <li>□ Manage underlying conditions</li> <li>□ Return to regular activity</li> </ul> | <ul> <li>□ Poor recovery</li> <li>□ Exacerbation of primary conditions</li> <li>□ Phlebitis</li> <li>□ Vascular injury</li> <li>□ Cellulitis</li> <li>□ Increased LOS</li> <li>□ Increased \$\$\$</li> <li>□ Poor outcome</li> </ul> |






#### **Role of Potassium**

#### Hypokalemia:

- ☐ Most common cause- GI loss
- □ Diuretics- GU loss

#### Clinical Picture

- ☐ Muscle weakness/spasticity
- □ Lethargic
- □ Cardiac dysrhythmia
- ■Nausea and Vomiting
- □Fluid Imbalance





# Managing the pain from K+ IV infusion

#### Where do I start?

- Relieve the discomfort
- Get through the situation
- Handle the next case better
  - ☐Consult colleagues
  - ☐ Find a best practice reference
  - □ Apply some critical thinking







# Dealing with the frustration

- No guidelines or references
- No consensus on intervention
- □ Poor Patient/Family Satisfaction
- □ Risk of flagging for Med error

What to do next????









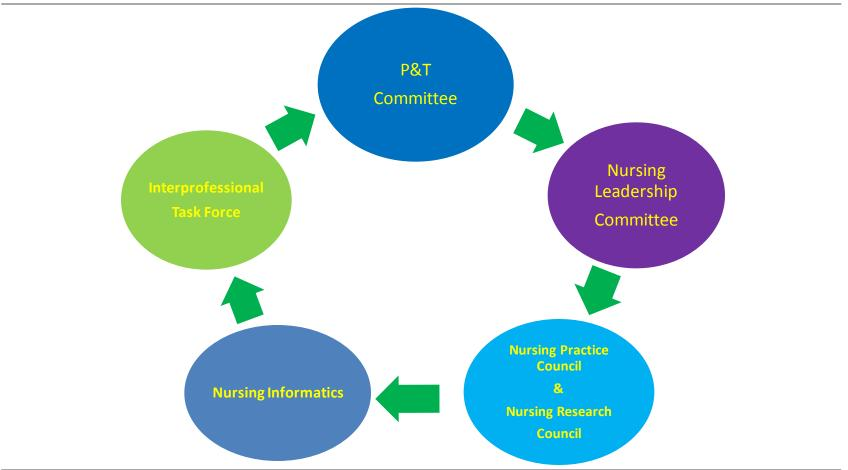
# Journey begins

- ☐ Bring issue to Nursing Practice Council
- Solicit interprofessional perspective- Pharmacy & Therapeutic Committee
- ☐ Search the literature
- ☐ Explore current practices





### **Shared Governance**







# **Organizational Resources**

- Administrative awareness/leadership
- Interprofessional communication/input
- Nurse Practice Council
  - □ Evidence based practice
  - □Policy and procedures
- Nursing education
  - Magnet resources
  - □ Practice integration



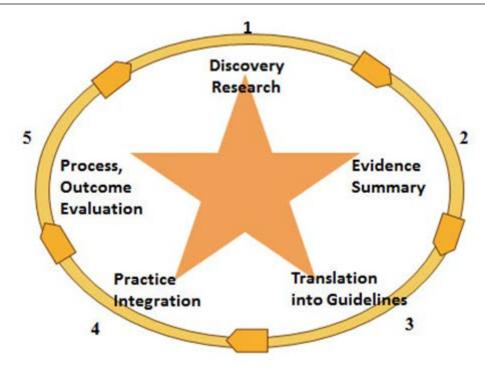
# **Magnet Resources**

- Bedside Scholars program
- ☐ Clinical Scholar Mentoring Group
- Magnet Program Coordinator
- □ Academic Advisor





#### **EBP Model: ACE Star**



The Research Council uses the Academic Center for Evidence-based Practice (ACE) model of transforming knowledge into evidence-based practice.



# **PICO** question

- □Problem-Patients on K+ IV infusion unable to take oral K+ and refuse infusions due to complaint of pain
- ☐ Intervention-Measure the prevalence of patient complaint/discomfort during K+ IV infusion and identify strategies that reduce pain
- □ Comparison-Compare strategies practiced by RNs
- □Outcome-Establish a standard of care for pain management at the site of K+ IV infusion





# No standard of care or best practice for pain management of potassium infusions







#### **Method-Data collection**

- First 3 months (1st quarter):
  - Monitoring of Electronic
  - Health Record for
  - Adverse Drug Event

No events reported!





# Survey design-a joint effort

Successful collaboration between Pharmacy and Nursing:

- ☐ To identify KCL order
- □Fill order
- □ Attach paper survey form
- □Retrieve form from units
- □Collate responses for analysis





# Survey

| UNIT        | Da               | te                  | Pt Fin             | #  | age/d        | ob              |
|-------------|------------------|---------------------|--------------------|--|--------------|-----------------|
|             |                  | Survey on           | pain at site of    | peripheral IV KCL inf  | <u>usion</u> |                 |
| Please com  | plete each tim   | e you give pe       | ripheral IV KCL in | nfusion, either bolus or I\  | / maintan    | ce infusion     |
| When patie  | ent develops p   | ain* at the inf     | usion site when    | administering KCL, what  | action did   | you take?       |
|             |                  | Western             |                    | I tried this (put Yes  |              | Did this work   |
| Application | on of Ice        |                     |                    |  |              |                 |
| Adjust rat  |                  |                     |                    |  |              |                 |
| Elevate e   | 70.              |                     |                    |  |              |                 |
| Topical oi  | nt               |                     |                    |  |              |                 |
| Pre-medi    | cate (ie Tylen   | iol)                |                    |  |              |                 |
| OTHER (id   | dentify)         |                     |                    |  |              |                 |
|             |                  |                     |                    |  |              |                 |
| Angio size  | Site location    | Maintenance<br>drip | KCL bolus          | Please indicate th   | ne strate    | gy that you hav |
|             |                  |                     |                    | found most succe   |              |                 |
|             |                  |                     |                    | and discomfort:  |              |                 |
|             |                  |                     |                    | -  |              |                 |
| Pain scale  | (1-10)           | (how much           | n pain does the    |  |              |                 |
|             |                  |                     |                    | W  |              |                 |
| patient rep | ort at IV site o |                     |                    | and the second s |              | Unit            |
|             |                  |                     |                    | Name   |              | Unit            |



#### **Methods-Data collection**

Second 3 month (2<sup>nd</sup> quarter):



Monitoring by use of <u>paper</u> survey attached to K+IV infusion delivered to nursing unit

Large increase in response rate!



#### Results

After 3 months of data collection (SURVEY N=90)

Analysis of Data reported infusion site pain was decreased by the following:

- K+ IV infusion rate lowered—52 %
- Ice pack application—17 %
- Extremity elevation—16 %
- Pre-medicate/other—4 %





### Question????

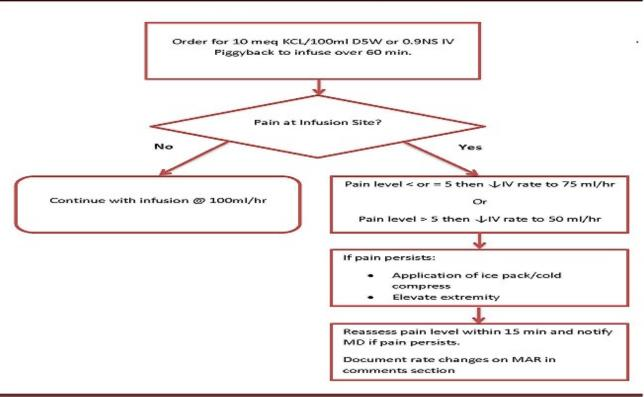
Have you tried any of these interventions?

What about warm remedies as opposed to cold?



### **IV Potassium Protocol**

#### NewYork-Presbyterian Hudson Valley Hospital IV Potassium Protocol



#### References:

09/2017 EDUMMA/ED

Chan, R. & Armstrong, D. (2004). Peripheral intravenous infusion of potassium chloride: Effect of solution composition on infusion-site pain.

Journal of Hospital Pharmacology, 57(1), 27-81.

Deguzman, Z. C. et al. (2012) Bacteriostatic normal saline compared with buffered 1% lidocaine when injected intradermally as a local anesthetic to reduce pain during intravenous catheter insertion. Journal of PeriAnesthesia Nursing, 27(6).

Grissinger, M. (2008). Adding lidocaine to IV potassium infusions can cause safety problems. Pharmacy & Therapeutics, 33(2), 70-75.





# **Steps in EBP process**

- ✓ Analyze the data
- ✓ Present evidence to committees
- ✓ Translate the evidence into development of a protocol
- ☐ Integrate the protocol into practice
- Evaluate the effectiveness of the protocol





# **Labeling IV Potassium Dose**





Nursing- Pharmacy collaboration



# Follow-up Survey

| Attach Patient Label |   |
|----------------------|---|
|                      | Follow up Peripheral IV KCL Infusion Survey |

#### Survey on Pain at site and Use of Peripheral IV KCL Infusion Algorithm

Please complete each time you give peripheral IV KCL infusion, either bolus or IV maintenance infusion

When patient develops pain\* at the infusion site when administering KCL what action did you take:

| Treatment  | Check which intervention was | Check which intervention |
|--|------------------------------|--------------------------|
|  | used                         | was effective            |
| Application of cool compress                         |                              |                          |
| Application of warm compress                         |                              |                          |
| Adjust rate  |                              |                          |
| Elevate Extremity                                    |                              |                          |
| Pain Medication administered? Name                   |                              |                          |
| Did you use the algorithm found on Pharmacy Homepage |                              |                          |

PAIN AT INFUSION SITE (**prior** to intervention): Pain Scale (1-10) \_\_\_\_\_

PAIN AT INFUSION SITE (post intervention): Pain Scale (1-10) \_\_\_\_\_

8/2017EH/MMA

**RETURN COMPLETED FORM TO PHARMACY (via pneumatic tube)** 

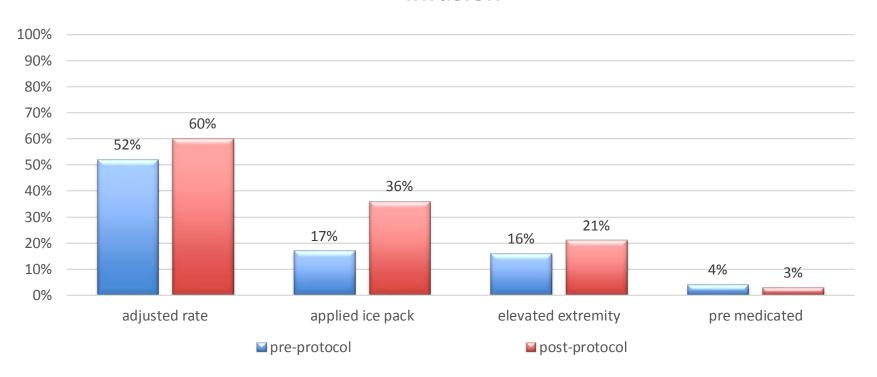






# Nursing Interventions for pain related to Infusion of IV Potassium

# Interventions for pain relief related to IV Potassium Infusion

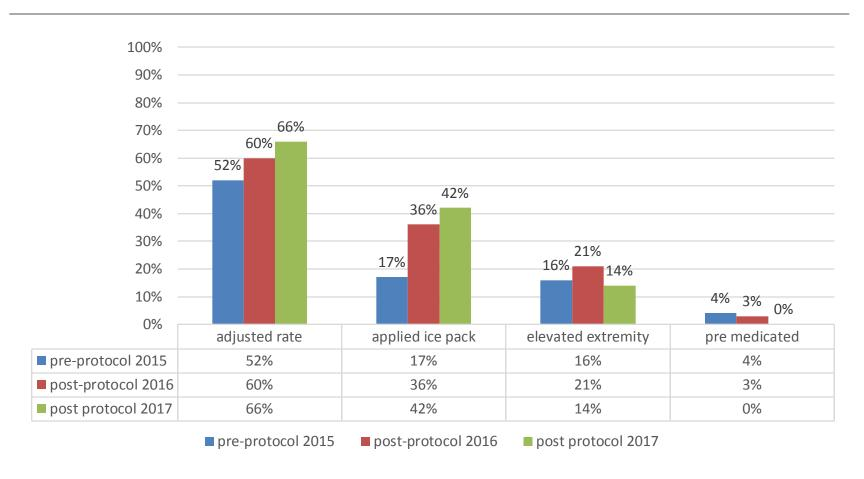








#### Nursing Interventions for Pain Related to Infusion of IV Potassium

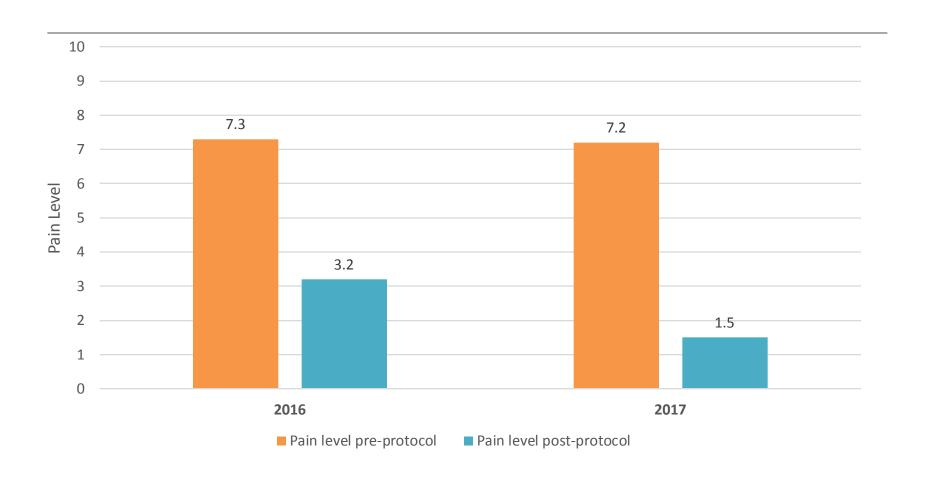








#### Average Reported Pain Level related to IV Potassium Infusion









#### **Lessons Learned**

- Bedside nurse participation
- Interprofessional collaboration
- Research that involves surveys and questionnaires depends on response rate
  - ☐Missing data
  - □Cause of not getting forms returned.
- Academic support



### Question?????

Does the pain during infusion of potassium mean the venous system could be harmed??

Are we possibly masking phlebitis??



#### **Future areas for research**

- Multi-site validation through a research study
- Explore clinical items not included in this project
  - □Warm compress was not tested.
  - ■Were there clinical signs and symptoms associated with low K level.
  - □How many orders were D/C'd as the only action taken

Is there a risk of phlebitis with each infusion?



# **Summary**

- □ Documented
   resource
   □ Modify order
   entry
   □ Nurse-Patient
   relationship
   □ Improve patient
   outcomes
- 66I think one's feelings waste themselves in words; they ought all to be distilled into actions which bring results. FLORENCE NIGHTINGALE



## References

| Chan, R. & Armstrong, D. (2004). Peripheral intravenous infusion of |
|---|
| potassium chloride: Effect of solution composition on infusion-site |
| pain. Journal of Hospital Pharmacology, 57(1), 27-31.               |
| Deguzman, Z. C. et al. (2012) Bacteriostatic normal saline compared |
| with buffered 1% lidocaine when injected intradermally as a local   |
| anesthetic to reduce pain during intravenous catheter insertion.    |
| Journal of PeriAnesthesia Nursing, 27(6).                           |
| Grissinger, M. (2008). Adding lidocaine to IV potassium infusions   |
| can cause safety problems. Pharmacy & Therapeutics, 33(2), 70-75.   |
| Gorski, L., et al., (2016), Infusion Therapy Standards of Practice. |
| Journal of Infusion Nursing, 39(1S).                                |



## References

|   | Academic Center for Evidence-based Practice (ACE) model of transforming knowledge into evidence-based practice. The University of Texas Health Science Center at San Antonio (2009)                 |
|---|---|
|   | University of Texas Health Science Center at San Antonio (2009)   |
|   | http://wwww.acestar.uthscsa.edu<br>Liam, E.T., Kloo, S.T., Tweed, W.A. Efficancy of lignocaine in<br>Alleviating potassium chloride pain. <i>Anesthesia and Intensive Care,</i>                     |
|   | 20 (2):196-198.   |
| u | Melnyk, B.M., Fineout-Overholt, E., Gallagher-Ford, L., Stillwell, S.B Sustaining Evidence-Based practice through Organizational Policies and an Innovative Model. AJN, Sept. 2011, Vol. 111, No 9, |
|   | 57-60.  |
| u | Gorski, L.A., Hagle, M.E., Birman, S. Intermittently Delivered IV Medication and pH: Reevaluating the evidence. Journal of Infusion Nursing, Jan-Feb 2015, Vol. 38, No 1, 27-46.                    |



### **Contact Information**

**Eve Holderman** 

Email: evh9010@nyp.org

